

MARRIAGE

# CROSS-CULTURAL

Marriage is found in every society

Micro- personal relationship

Macro- influenced by the culture around us

The role of parents



# MARRIAGE IN US HISTORY

### Colonial America

- Wives didn't have the right to vote, couldn't be tried for a crime
- Native Americans- some allowed premarital sex, divorce and remarriage

## 19th Century changes

- "All persons are equal before the law, so that no person can hold another as a slave."
- 1848 Women's Rights Convention in Seneca Falls

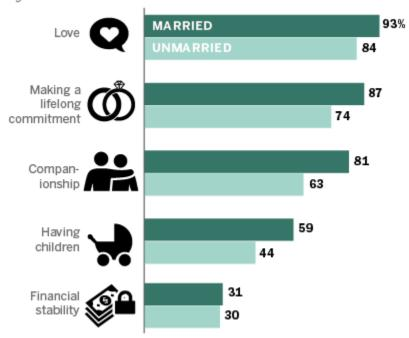
### Marriage after the Industrial Revolution

- Changing role of youth
- Sexual revolution (automobile)
- Changing life-course (gender roles)

# WHY GET MARRIED?

### Why Get Married?

Percent saying each is a very important reason to marry, by marital status



Asked of married and unmarried separately, n=1,306 for married and 1,385 for unmarried.

Pew Research Center

# MARRIAGE TODAY

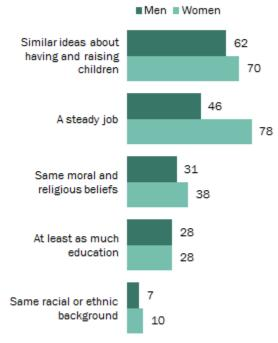
http://www.pewresearch.org/data-trend/society-and-demographics/marriage/

# RACE AND MARRIA (Never-Married Women Want a Spouse with a Steady Job

important" to them in choosing a spouse or partner

In the US Blacks have a lower rate of marriage, why?

- Unstable work, low pay
- Imbalanced sex ratio
- Education
- Waiting for the right person/ stable employment



% of never-married adults who say ... would be "very

Note: Based on never-married adults who want to marry or are not sure (n=369).

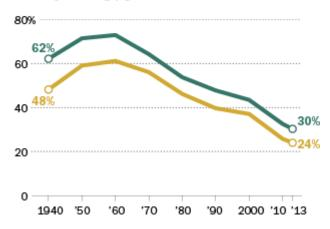
Source: Pew Research Center survey, May 22-25 and May 29-June 1, 2014 (N=2,003)

PEW RESEARCH CENTER

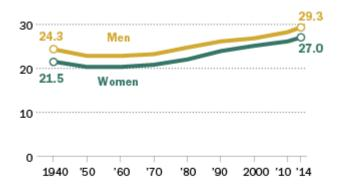
Q.SD.10a-e

# DELAYED Normal Women Today Are Half as Likely to Be Married as in 1940

Share of 18- to 34-year-olds married



Median age at first marriage



Source: Pew Research Center tabulations of U.S. decennial census data, 1940-2000 and 2010 and 2013 American Community Survey (IPUMS), and Census Bureau historical data on median age at first marriage.

#### PEW RESEARCH CENTER

## HOMOGAMOUS AND HETEROGAMOUS MARRIAGES

Interracial marriages

Anti-miscegenation laws

Social class

Interfaith

Skip Civil Unions section

# **HAPPINESS**

Married people often report being happier, healthier, and financially better off than singles and cohabiters

- His
- Her

Social capital

# HAPPINESS AND TYPES OF MARRIAGES

### Conflict-habituated

Fighting is normal

### **Devitalized**

• Time together due to obligation. Remember Sternberg's Triangular Theory of Love? Empty love

### Passive-congenial

Little conflict and little excitement

### Vital

Physical and emotional intimacy important

### Total

Few independent activities

# SUCCESSFUL MARRIAGE?

Type of relationship with parents

Quality and stability of parents' marriage

Shared values, goals and characteristics

Religious faith

Frequency and satisfaction with sexual relationships

Satisfaction with gendered division of labor